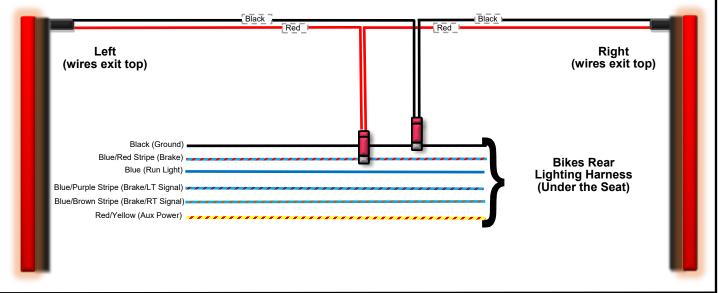


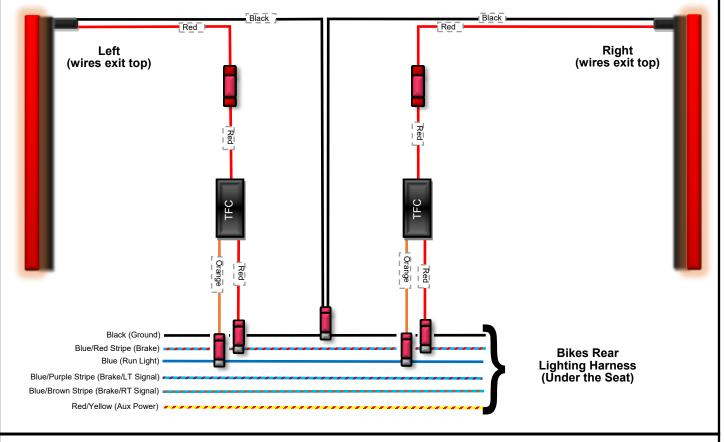
Custom Dynamics® Plasma Rods™ 2014 - Current Street Glide/Road Glide Wiring Diagrams

Posi-Tap Posi-Lock Connection Point

Single Color Functioning as Brake Only = No additional modules needed



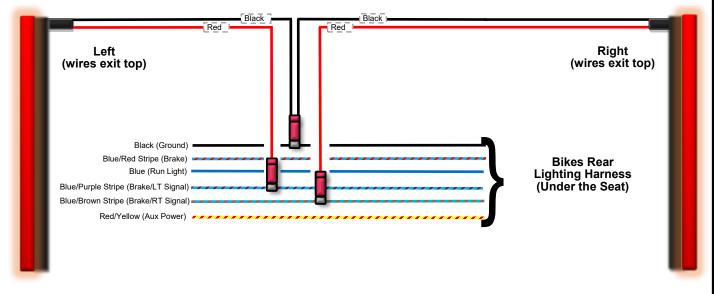
Single Color Functioning as Run/Brake with 2 Dual Converters (TFC)



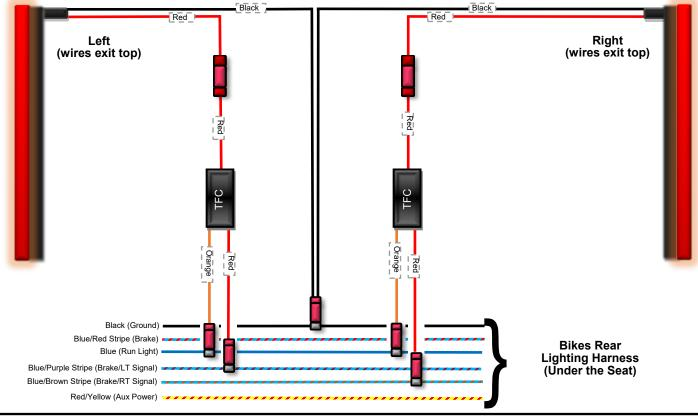
Questions? Call us at: 1 (800) 382-1388 M-TH 8:30AM-5:30PM / FR 9:30AM-5:30PM EST

Wiring Diagrams - Page 2.

Single Color Functioning as Brake/Turn = No additional modules needed



Single Color Functioning as Run/Brake/Turn with 2 Dual Converters (TFC)



Wiring Diagrams - Page 3. **Dual Color Functioning as Run/Brake/Turn with GEN-TSD** Right (wires exit top) Left (wires exit top) Black (Ground) Blue/Red Stripe (Brake) Blue (Run Light) Blue/Purple Stripe (Brake/LT Signal) Blue/Brown Stripe (Brake/RT Signal) Red/Yellow (Aux Power) **Bikes Rear Lighting Harness** (Located under the seat) **GEN-TSD Connect to Bikes Rear Fender Lighting Harness** Questions? Call us at: 1 (800) 382-1388 M-TH 8:30AM-5:30PM / FR 9:30AM-5:30PM EST